# **XORP** Forwarding Engine Abstraction

# Version 1.0

XORP Project International Computer Science Institute Berkeley, CA 94704, USA *feedback@xorp.org* 

July 8, 2004

# **1** Introduction

The role of the Forwarding Engine Abstraction (FEA) in XORP is to provide a uniform interface to the underlying forwarding engine. It shields XORP processes from concerns over variations between platforms. As a result, XORP processes need not be concerned whether the router is comprised of a single machine, or cluster of machines; or whether the network interfaces are simple, like a PCI Ethernet adapter, or are smart and have processing resources, like an Intel IXP cards.

The FEA performs four distinct roles: *interface management, forwarding table management, raw packet I/O*, and *TCP/UDP socket I/O*. Those are described briefly in Section 1.1, Section 1.2, Section 1.3, and Section 1.4 respectively. Section 2 presents the design and implementation of the FEA components. FEA status summary is in Section 3.

In a standard XORP system, the Multicast Forwarding Engine Abstraction (MFEA) is part of the FEA. The MFEA is conceptually distinct from FEA and is used for multicast-specific abstraction of the underlying system. Combining the MFEA with the FEA reduces the load on the system. For information about the MFEA architecture, see [1].

### **1.1 Interface Management**

In the normal course of interaction, the RouterManager process is the principal source of interface configuration requests to the FEA. The RouterManager constructs the interface configuration from the router configuration files and the input it receives at the command line. The type of requests the RouterManager sends to the FEA are to enable interfaces, create virtual interfaces, set interface MTU's, and so forth. The FEA interprets and executes these requests in a manner appropriate for the underlying forwarding plane.

Processes can register with the FEA to be notified of changes in interface configuration. The registered processes are notified of changes, and may query the FEA on the receipt of an update notification to determine the change that occurred. These notifications are primarily of interest to routing protocols since these need to know what the state of each interface is at a given time.

Both of the above interactions are depicted in Figure 1.

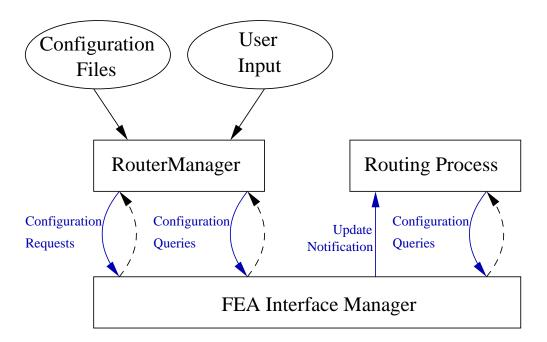


Figure 1: FEA Interface Management interaction with other XORP processes

## 1.2 Forwarding Table Management

The FEA primarily receives forwarding table configuration information from the RIB process. The RIB arbitrates between the routes proposed by the different routing processes, and propagates the results into the FEA's forwarding table interface. The FEA accepts requests to insert and remove routing entries and propagates the necessary changes into the forwarding plane. The FEA also supports queries on the current contents of the forwarding table. Finally, processes can register with the FEA to receive update notifications about changes to the forwarding table.

## 1.3 Raw Packet I/O

Routing protocols, such as OSPF, need to be able to send and receive packets on specific interfaces in the forwarding plane in order to exchange routing information and to determine the liveness of connected paths. Since the forwarding plane may be distributed across multiple machines, these routing protocols delegate the I/O operations on these packets to the FEA. The FEA supports sending and receiving raw packets on specific interfaces.

The transmission of raw packets through the FEA is straightforward, the routing process simply hands the FEA a raw packet and indicates which interface it should be sent on. The reception of raw packets is handled through a register-notify interface where the routing process registers which types of packets on which interfaces it is interested.

## 1.4 TCP/UDP Socket I/O

Routing protocols, such as BGP or RIP, need to be able to send and receive TCP or UDP packets to/from a specific IP address in order to establish peering connectivity and to exchange routing information. Similar to the raw packet I/O delegation, the FEA can be used to delegate the TCP/UDP socket I/O operations.

The handling of TCP or UDP operations is done by simply extending the UNIX TCP/UDP socket interface such that all relevant socket operations have XRL front-end interface.

# **2** Design and Implementation

#### 2.1 Overview

The FEA fulfills four discrete roles: Interface Management, Forwarding Table Management, Raw Packet I/O, and TCP/UDP Socket I/O. The Interface Management and Forwarding Table Management roles follow a similar design pattern since both relate to the setting and getting of configuration state. The Raw Packet I/O and TCP/UDP Socket I/O have little in common with the other two roles.

The Interface Management and Forwarding Table Management roles use transactions for setting configuration state. The transactions are a collection of grouped operations that are queued until committed or aborted. Transactions provide atomic updates to the forwarding plane, which has the virtue of ensuring a consistent state at any particular instant of time. In addition, forwarding plane updates may incur per update costs, and grouping operations may help to reduce these. Queries of the configuration state happen on the immediate state, and are independent of any transactions that are in progress.

The FEA, as with other XORP processes, uses the XRL mechanism for inter-process communication and each role of the FEA is represented by a distinct XRL interface. The Interface Management, Raw Packet I/O and TCP/UDP Socket I/O roles support the notion of clients that notified when event occur and client processes are expected to implement known interfaces. The FEA XRL and FEA XRL client interfaces are shown in Table 1.

Role	XRL Interface file	Client XRL Interface
Interface Management	fea_ifmgr.xif	fea_ifmgr_client.xif
Forwarding Table Management	redist_transaction{4,6}.xif	fea_fib.xif
Raw Packet I/O	fea_rawpkt.xif	fea_rawpkt_client.xif
TCP/UDP Socket I/O	<pre>socket{4,6}.xif</pre>	<pre>socket{4,6}_user.xif</pre>

Table 1: FEA XRL Interfaces (defined in \$XORP/xrl/target/fea.tgt)

The XRL handling code is found in \$XORP/fea/xrl\_target. {hh, cc}. Each XRL interface is handled by an XRL-aware helper class. The helper class understands the semantics of the implementation, and maps errors and responses to the appropriate XRL forms. The helper classes and their relations to the interfaces are depicted in Figure 2.

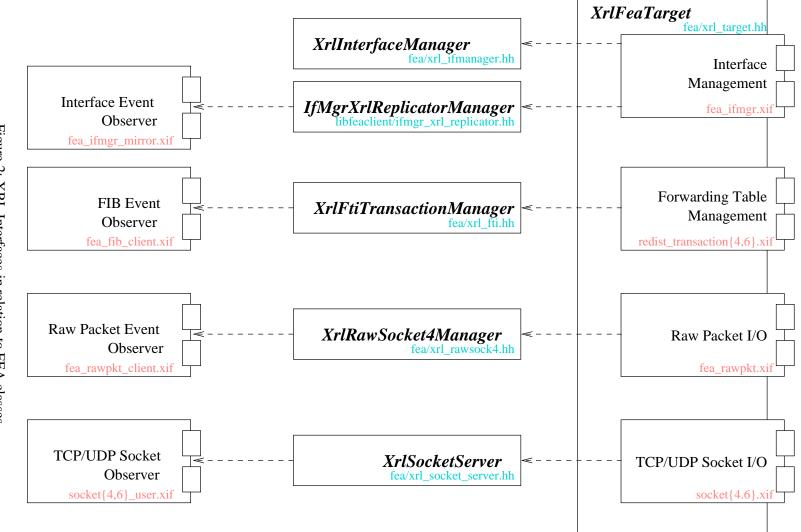


Figure 2: XRL Interfaces in relation to FEA classes

#### 2.2 Interface Management

To succinctly explain the interface management classes and how they interact we first describe the representation of interface configuration state. Interface configuration state is held within IfTree class. The IfTree structure is used and manipulated by all of the the interface management classes. The IfTree class is a container of interface state information organized in a hierarchy:

IfTree contains:

IfTreeInterface physical interface representation, contains:

IfTreeVif virtual (logical) interface representation, contains: IfTreeAddr4 Interface IPv4 address and related attributes. IfTreeAddr6 Interface IPv6 address and related attributes.

Each item in the IfTree hierarchy is derived from IfTreeItem. IfTreeItem is a base class to track the state of a configurable item. Items may be in one of four states: CREATED, DELETED, CHANGED, NO\_CHANGE. For example, if an item is added to the tree it will be in the CREATED state. The IfTreeItem::finalize\_state() method places the item in the NO\_CHANGE state and items marked as DELETED are actually removed at this time.

The state labeling associated with IfTreeItem adds a small degree of complexity to the IfTree classes. However, it allows for one entity to manipulate an interface configuration tree and pass it to another entity which can immediately determine the changes from the state labels.

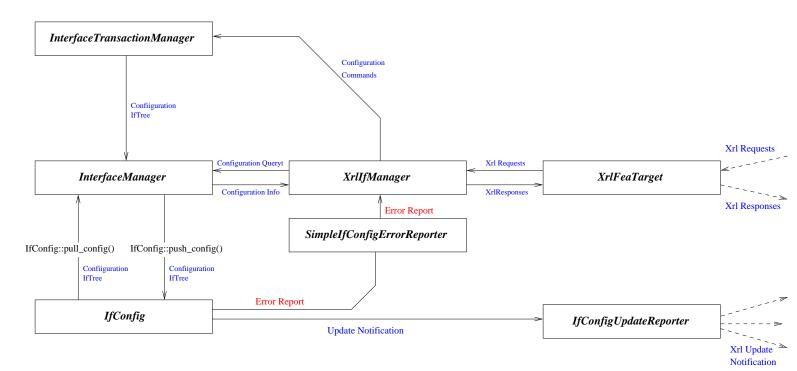
The interface management functionality of the FEA is represented by three interacting classes: IfConfig, InterfaceManager, InterfaceTransactionManager. The interaction of these classes is managed by the XrlInterfaceManager, which takes external XRL requests and maps them onto the appropriate operations. The interactions between these classes and related classes are shown in Figure 3. The XrlInterfaceManager is sufficiently aware of the semantics of the operations to pass back human parseable error messages when operations fail.

The IfConfig class is an interface configurator, and contains plug-ins for each supported forwarding plane architecture to access, set, or monitor the interface-related information. The functionality of the IfConfig is conceptually simple: it can push-down an IfTree to the forwarding plane or pull-up the live configuration state from the forwarding plane as an IfTree.

The InterfaceManager class contains the IfTree representing the live configuration, and a reference to the IfConfig that should be used to perform the configuration. The InterfaceTransactionManager class holds and dispatches transactions. Each operation within a transaction operates on an item within a IfTree structure. Each transaction operates on a copy of the live IfTree and when the commit is made, this structure is pushed down into the IfConfig.

The process of configuration is asynchronous, and two phase. Errors can occur whilst a transaction is being committed and operating on an Iftree (*e.g.*, because of a bad operation within a transaction), and errors can occur when the configuration is pushed down to the forwarding plane (*e.g.*, the configuration has an inconsistent number of interfaces). Errors in the first phase are reported by the InterfaceTransactionManager. Errors in the second phase are reported by the IfConfig through a helper class derived from IfConfigErrorReporterBase.

The interface management role of the FEA is expected to report configuration changes to other XORP processes. Hence, the IfConfig class uses the XrlIfConfigUpdateReporter class to report configuration changes.





#### 2.3 Forwarding Table Management

The Forwarding Table Management role propagates routes into the forwarding plane. The Forwarding Table Management role does not shadow the forwarding information outside of the forwarding plane itself; rather, it relies on the RIB to do this. As a result, it is considerably simpler than the Interface Management role.

The classes interacting to provide the Forward Table Management role are: the XrlFtiTransactionManager class, a class that adapts requests and responses from the subset of XrlFeaTarget methods that represent the forwarding table management externally; the FtiTransactionManager that builds and executes transactions to configure the forwarding table; and class Fti that understands how to program the forwarding plane.

The Fti class provides the interface for accessing the forwarding plane. It includes methods for adding and removing routes, as well as resolving routes in the forwarding table. Modifications to the Fti state are only permitted during a configuration interval. The configuration interval is started and stopped using Fti::start\_configuration and Fti:end\_configuration. The particular access to the forwarding plane is performed by plug-ins that are specific to that plane. For example, to read the forwarding table currently there are plug-ins that utilize the sysctl(3) mechanism (*e.g.*, in case of FreeBSD) or the netlink mechanism (*e.g.*, in case of Linux). There are plug-ins to read, set or monitor the forwarding table information at the granularity of one entry, or the whole table.

The FtiTransactionManager presents a transactional interface for configuring the Fti instance. Command classes exist for each possible modifier operation on the Fti instance. The Fti methods start\_configuration and end\_configuration are called at the start and end of the transaction.

Note that the XRL interface for adding/deleting routes is redist\_transaction $\{4, 6\}$  which is a generic XRL interface used by the RIB to redistribute routes to interested parties.

The Forwarding Table Management also provides interface for processes to register interest in receiving updates whenever the Forwarding Information Base changes. The FEA is observing all FIB changes within the underlying system (including those triggered by the FIB manipulation by the FEA itself). Those changes are propagated to all instances of the FibClient class (implemented within the XrlFtiTransactionManager class).

#### 2.4 Raw Packet I/O

The Raw Packet I/O role of the FEA provides a means for XORP processes to send and receive raw packets on particular interfaces. This is an essential function since in a XORP router the forwarding plane may reside on a different machine to the routing processes, it may be distributed across several machines, or may have custom network interfaces that require special programming. Currently (July 2004), only the sending and receiving of raw IPv4 packets is implemented. Support for IPv6 will be available in future and should follow a similar design pattern to the raw IPv4 packet handling.

The raw packet interface is managed by the XrlRawSocket4Manager class. This manages a single instance of a FilterRawSocket4<sup>1</sup>. The FilterRawSocket4 encapsulates a raw socket and allows raw IPv4 packets to be written and filters attached to parse raw packets as they are received. The Xrl-RawSocket4Manager allows an arbitrary number of filters to be associated with the active raw socket. The filters are each notified when a raw packet is received on the raw socket. The XrlRawSocket4Manager allows other XORP processes to receive packets via XRL on the basis on filter conditions. Currently (July 2004), the only implemented filter is the XrlVifInputFilter which allows processes to receive raw packets on the basis of the receiving VIF. In principle, filters could be written to match on any field within a packet and perform an action.

<sup>&</sup>lt;sup>1</sup>The current implementation only works on single machine XORP forwarding planes

### 2.5 TCP/UDP Socket I/O

Similar to the Raw Packet I/O (see Section 2.4), the FEA provides a means for XORP processes to perform TCP or UDP socket operations and to send and receive TCP/UDP packets. This is an essential function since in a XORP router the forwarding plane may reside on a different machine to the routing processes, it may be distributed across several machines, or may have custom network interfaces that require special programming.

The TCP/UDP socket interface is managed by the XrlSocketServer class. This manages TCP and UDP IPv4 and IPv6 sockets<sup>2</sup>. The XrlSocketServer performs the particular TCP/UDP socket operations on the underlying system (opening and closing a socket, bind, send and receive, etc), and provides the XRL front-end interface. Note that for simplicity some of the socket XRL interface combines several system socket operations in one atomic FEA operation. For example, the socket4/0.0/tcp\_open\_bind XRL interface creates a TCP socket that binds it to a specific local address.

# **3** Status

There are two versions of the FEA: fea and fea\_dummy. The fea is a version of the FEA that contains plug-ins to access the forwarding plane by using the following mechanisms:

- *getifaddrs*(3), *sysctl*(3), *ioctl*(3), *Linux netlink*(7) *sockets* and *Linux /proc* to obtain interface-specific information.
- *ioctl(3)* and *Linux netlink(7)* sockets to set interface-specific information.
- *BSD routing sockets* and *Linux netlink(7) sockets* for observing changes in the interface-specific information.
- *BSD routing sockets* and *Linux netlink(7) sockets* to lookup a single forwarding entry in the forwarding plane.
- sysctl(3) and Linux netlink(7) sockets to obtain the whole forwarding table from the forwarding plane.
- *BSD routing sockets* and *Linux netlink(7) sockets* to set a single forwarding entry or the whole table in the forwarding plane.
- BSD routing sockets and Linux netlink(7) sockets to observe changes in the forwarding table.

In other words, currently (July 2004) the fea supports FreeBSD, NetBSD, OpenBSD, and Linux (see file \$XORP/BUILD\_NOTES about the specific OS versions the FEA has been tested on). The fea\_dummy is a substitute FEA and may be used for development testing purposes. The fea\_dummy represents an idealized form of FEA, other FEA's may differ in their responses due to architectural differences. Therefore processes that interact with the FEA should regard fea\_dummy interactions as indicative, but not definitive.

The FEA's are still a work in progress and no doubt have some bugs. Any contributions or bug fixes are welcome. FEA support for Click is yet to be written, and FEA's for any other architecture would be welcomed. There is a now defunct Click FEA in the \$XORP/fea directory that should be possible to resurrect.

<sup>&</sup>lt;sup>2</sup>The current implementation only works on single machine XORP forwarding planes

# References

[1] XORP Multicast Forwarding Engine Abstraction. XORP technical document. http://www.xorp.org/.